WP7113SGC

SUPER BRIGHT GREEN

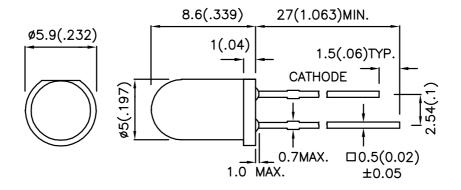
Features

- •LOW POWER CONSUMPTION.
- ●POPULAR T-1 3/4 DIAMETER PACKAGE.
- •GENERAL PURPOSE LEADS.
- •RELIABLE AND RUGGED.
- •LONG LIFE SOLID STATE RELIABILITY.
- •AVAILABLE ON TAPE AND REEL.
- ●RoHS COMPLIANT.

Description

The Super Bright Green source color devices are made with Gallium Phosphide Green Light Emitting Diode.

Package Dimensions



Notes

- 1. All dimensions are in millimeters (inches).
- 2. Tolerance is ±0.25(0.01") unless otherwise noted.
- 3. Lead spacing is measured where the leads emerge from the package.
- 4. Specifications are subject to change without notice.

SPEC NO: DSAF2426 APPROVED: J. Lu REV NO: V.1

CHECKED: Allen Liu

DATE: APR/28/2005

DRAWN: H.Q.YUAN

PAGE: 1 OF 4 ERP:1101005226

Kingbright

Selection Guide

Part No.	Dice	Lens Type	lv (mcd) @ 20mA		Viewing Angle
			Min. Typ.		201/2
WP7113SGC	SUPER BRIGHT GREEN (GaP)	WATER CLEAR	70	200	20°

Note

Electrical / Optical Characteristics at Ta=25°C

Symbol	Parameter	Device	Тур.	Max.	Units	Test Conditions
λpeak	Peak Wavelength	Super Bright Green	565		nm	IF=20mA
λD	Dominant Wavelength	Super Bright Green	568		nm	I==20mA
Δλ1/2	Spectral Line Half-width	Super Bright Green	30		nm	IF=20mA
С	Capacitance	Super Bright Green	15		pF	VF=0V;f=1MHz
VF	Forward Voltage	Super Bright Green	2.2	2.5	V	IF=20mA
IR	Reverse Current	Super Bright Green		10	uA	VR = 5V

Absolute Maximum Ratings at Ta=25°C

Parameter	Super Bright Green	Units		
Power dissipation	105	mW		
DC Forward Current	25	mA		
Peak Forward Current [1]	140	mA		
Reverse Voltage	5	V		
Operating/Storage Temperature	-40°C To +85°C			
Lead Solder Temperature [2]	ad Solder Temperature [2] 260°C For 3 Seconds			
Lead Solder Temperature [3]	ad Solder Temperature [3] 260°C For 5 Seconds			

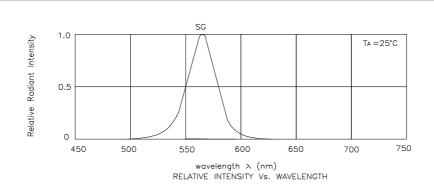
Notes:

- 1. 1/10 Duty Cycle, 0.1ms Pulse Width.
- 2. 2mm below package base.
- 3. 5mm below package base.

SPEC NO: DSAF2426 REV NO: V.1 DATE: APR/28/2005 PAGE: 2 OF 4
APPROVED: J. Lu CHECKED: Allen Liu DRAWN: H.Q.YUAN ERP:1101005226

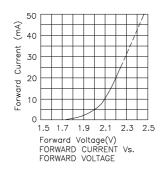
^{1.} θ 1/2 is the angle from optical centerline where the luminous intensity is 1/2 the optical centerline value.

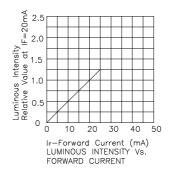
Kingbright

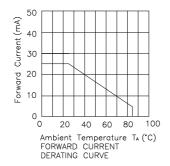


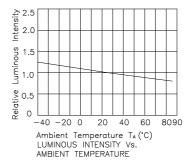
Super Bright Green

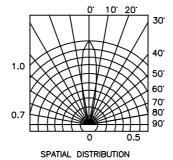
WP7113SGC











Remarks:

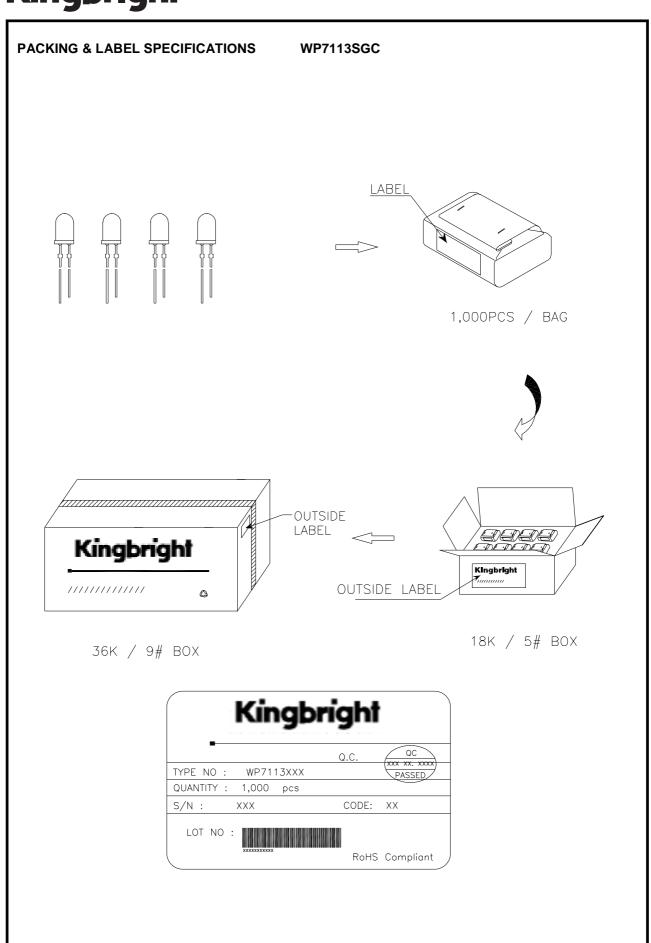
If special sorting is required (e.g. binning based on forward voltage, luminous intensity, or wavelength), the typical accuracy of the sorting process is as follows:

- 1. Wavelength: +/-1nm
- 2. Luminous Intensity: +/-15%
- 3. Forward Voltage: +/-0.1V

Note: Accuracy may depend on the sorting parameters.

SPEC NO: DSAF2426 REV NO: V.1 DATE: APR/28/2005 PAGE: 3 OF 4
APPROVED: J. Lu CHECKED: Allen Liu DRAWN: H.Q.YUAN ERP:1101005226

Kingbright



SPEC NO: DSAF2426 APPROVED: J. Lu REV NO: V.1 CHECKED: Allen Liu DATE: APR/28/2005 DRAWN: H.Q.YUAN PAGE: 4 OF 4 ERP:1101005226